

5.2.4 **DOLBY ATMOS®**

We designed this Sonus Faber Home Theater System for those who refuse to compromise on their cinematic experience, period. With the Sonetto V floor-standing speakers for the front channels, Sonetto Center II center-channel, Sonetto II bookshelf speakers for the rear channels, four PC 662 in-ceiling speakers for the ATMOS channels and not one but TWO Gravis II sub-woofers, this system is ready to take on any challenge you throw at it. Family movie-nights are going to be the new highlight of your week!





Sonetto V (Left and Right)



Black Walnut Wenge White

Gravis 2 SUB (Left and Right)



ALSO INCLUDES:

AVR-X6700H











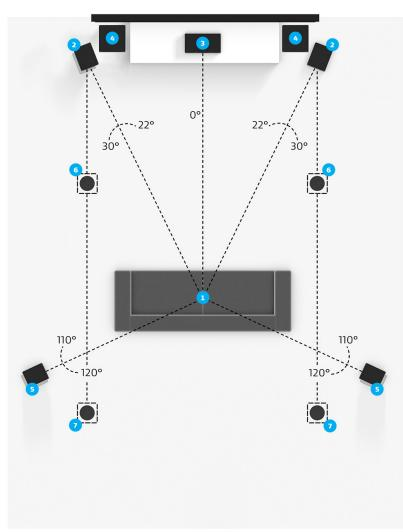
FREE AudioQuest HDMI Pearl 3m



Home Theater Speaker Guide



Optimize your sound system that includes Dolby Atmos® technology with this step-by-step guide to the best speaker setup.



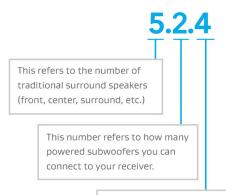
Speaker placement for 5.1.4 setup

5.2.4 Overhead Speakers

- Seating position
- 2. Left and right speakers
- 3. Center speaker
- 4. Subwoofer
- 5. Left and right surround speakers
- 6. Left and right top front overhead speakers
- 7. Left and right top rear overhead speakers

Dolby Atmos speaker setups: What do these numbers mean?

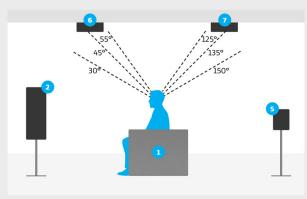
When shopping for Dolby Atmos home theater components, you'll see a new way of describing speaker configurations.



This refers to how many overhead or Dolby Atmos enabled speakers you can use in your Dolby Atmos capable setup.



Perspective detail for 5.1.4 setup



Overhead speaker placement detail for 5.1.4 setup

